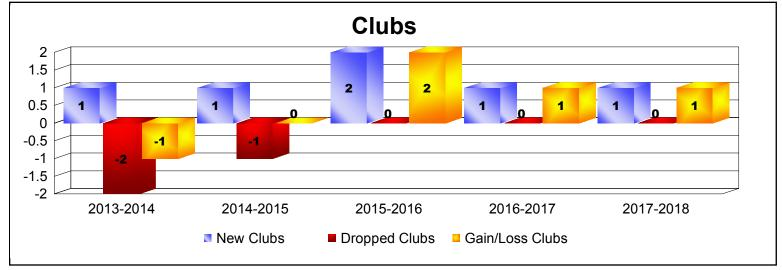
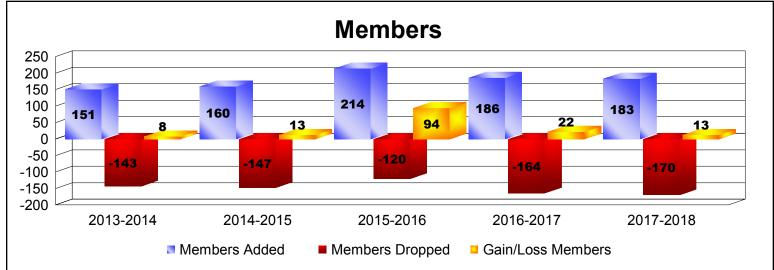
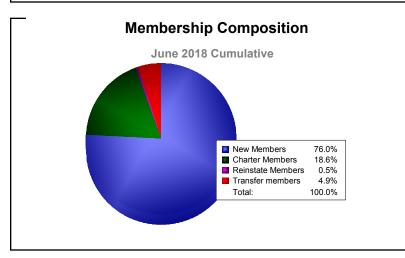
District 44 H

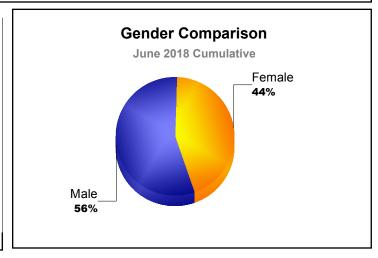
As of June 2018 Cumulative

Year	New Clubs	Dropped Clubs	Gain/ Loss Clubs	New Members	Charter Members	Reinstate Members	Transfer Members	Total Member Added	Total Members Dropped	Gain/ Loss Members
2013-2014	1	-2	-1	119	26	1	5	151	-143	8
2014-2015	1	-1	0	117	30	5	8	160	-147	13
2015-2016	2	0	2	122	85	5	2	214	-120	94
2016-2017	1	0	1	154	24	6	2	186	-164	22
2017-2018	1	0	1	139	34	1	9	183	-170	13
Average	1	-1	1	130	40	4	5	179	-149	30









MBR0065 Page 1 of 1 8/27/2018 9:27:34AM